## Overall Statistics for Northern Ireland as at 14 May 2006

# Consultants

Total number of consultant posts		66	(2005 - 63)
Number of consultants in post		65	(2005 - 62)
(including locums and , part-time consulta	nts)		
	Male	43	(2005 - 42)
	Female	22	(2005 – 20)
Number of consultant vacancies		1	(2005 - 1)
Number of posts filled by locums		1	(2005 - 0)
Number of community gynaecologists		0	(2005 - 0)

### PART-TIME CONSULTANTS

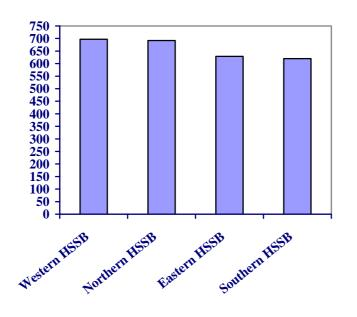
Total number		6
	Male	1
	Female	5

### HEALTH BOARD DISTRIBUTION OF CONSULTANTS IN POST

(excluding community gynaecologists)

Health Board	No in Post	No of Deliveries per NHS Consultant	No of Deliveries per Consultant Obstetrician WTE
Eastern HSSB	35	363	629
Northern HSSB	10	415	692
Southern HSSB	10	467	620
Western HSSB	10	389	697

### Number of Deliveries per Obstetric WTE



Overall number of deliveries	22,672	(2005 – 23,862)
Average number of deliveries per NHS consultant	364	(2005 - 385)

Average number of deliveries per obstetric WTE

614 (2005 - 449)

### SIZE OF HOSPITAL (NO OF CONSULTANTS) WITH NUMBER OF DELIVERIES

Number of Deliveries	Number of Hospitals	Nur	nber of	Consu	tant O	bstetric	rians
	_	1.5	2	3	3.5	5.5	8.5
Under 500	0						
501 - 1000	1	1					
1001 - 1500	4	1	2	1			
1501 - 2005	1		1				
2005 - 2500	1		1				
2501 - 3000	3			1		2	
4501 - 5000	1						1

### SUBSPECIALTY/SPECIAL INTERESTS

	Fetal Medicine	Gynaecological Oncology	Reproductive Medicine	Urogynaecology
Consultants practising	7	7	9	6
Subspecialty accredited	0	0	3	0
Subspecialty (not accredited)	0	0	0	0
Special interest	7	7	6	6
Total sessions	13	11	25	7

### **CONSULTANT RETIREMENTS**

(including deaths) Total number 2 (2005 – 0) Average age of retirement 63

## **Specialist Registrars**

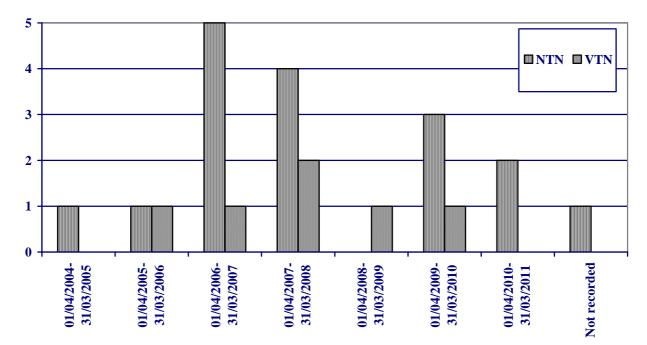
Total number of specialist registrar posts	38	(2005 – 37)
Number of specialist registrars in post	37	(2005 – 36)
Number of specialist registrar vacancies	1	(2005 - 1)
Number of career specialist registrars	17	(2005 – 18)
Number of visiting specialist registrars	20	(2005 – 18)
Type 1 trainees (VTN)	6	(2005 - 4)
Type 2 trainees (FTTA)	14	(2005 - 14)
Number of flexible specialist registrars	3	(2005 - 5)
Number of career SpRs without a recorded NTN	3	
<u>UK trainees</u> (43%)	16	(2005 - 17)
Male	5	(2005 - 6)
Female	11	(2005 - 11)
UK trainees intending to take up a UK consultant post	15	(2005 – 16)

EU trainees (3%)	1	(2005 - 1)
Male	0	(2005 - 1)
Female	1	(2005 - 0)
EU trainees intending to take up a UK consultant post	1	(2005 - 0)
<u>Visiting trainees</u> (54%)	20	(2005 - 18)
Male	14	(2005 - 10)
Female	6	(2005 - 8)
Visiting trainees intending to take up a UK consultant post	13	(2005 - 2)

### HEALTH BOARD DISTRIBUTION OF SPECIALIST REGISTRARS IN POST

		Total		
Health Board	No	% of National	NHS	Academic/Research
Eastern HSSB	24	64.86	24	0
Northern HSSB	5	13.51	5	0
Southern HSSB	4	10.81	4	0
Western HSSB	4	10.81	4	0
	37		37	0

### SpR CCST DATES



CCST Date	No of SpRs (NTN)	No of SpRs (VTN)	Total
01/01/2004 - 31/03/2005	1	0	1
01/04/2005 - 31/03/2006	1	1	2
01/04/2006 - 31/03/2007	5	1	6
01/04/2007 - 31/03/2008	4	2	6
01/04/2008 - 31/03/2009	0	1	1
01/04/2009 - 31/03/2010	3	1	4
01/04/2010 - 31/03/2011	2	0	2
Not recorded	1	0	1

SpR Year	No of SpRs (NTN)	No of SpRs (VTN)	Total
Year 1	4		4
Year 2	1	2	3
Year 3	1	1	2
Year 4	3	1	4
Year 5	7	1	8
Not stated	1	1	2

# **Trainees in LAS and LAT Posts**

Total number of O&G specialty trainees in LAS posts	0 (	2005 – 0)
Total number of O&G specialty trainees in LAT posts	0 (	2005 – 0)
Senior House Officers		
Total number of SHO posts (includes GPVTs)	90	(2005 - 93)
Number of SHOs in post	90	(2005 – 93)
Number of SHO vacancies	0	(2005 - 0)
<u>SENIOR HOUSE OFFICERS TRAINING FOR A CARE</u> <u>GYNAECOLOGY</u>	<u>ER IN OBS</u>	TETRICS AND
	<b>ER IN OBS</b> 59	TETRICS AND (2005 - 49)
GYNAECOLOGY		
GYNAECOLOGY Number of O&G specialty trainees in post	59	(2005 – 49)
GYNAECOLOGY Number of O&G specialty trainees in post Number of O&G specialty trainees regularly acting up	59 1	(2005 – 49) (2005 – 1)

Female	13	(2005 - 16)
UK trainees intending to take up a UK consultant post	13	(2005 - 15)

EU trainees (8%)	7	(2005 - 0)
Male	3	(2005 - 0)
Female	4	(2005 - 0)
EU trainees intending to take up a UK consultant post	5	(2005 - 0)
<u>Visiting trainees</u> (37%)	33	(2005 - 31)
Male	11	(2005 – 11)
Female	22	(2005 - 20)
Visiting trainees intending to take up a UK consultant post	7	(2005 – 8)

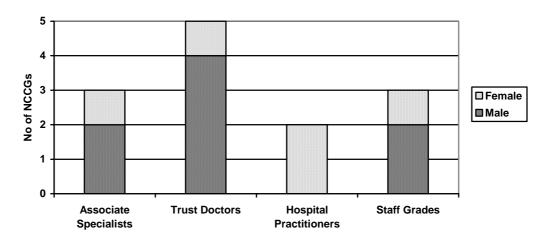
### SENIOR HOUSE OFFICERS TRAINING FOR A CAREER IN GENERAL PRACTICE

Total number (34%)	31	(2005 – 44)	
Structured Male	12	25	(2005 – 33)
Female		13	
Non-structured Male Female	6	(2005 – 11) 0 6	

## **HEALTH BOARD DISTRIBUTION OF SHOs IN POST**

	Total	Cai	reer	Visi	ting	GP	VTs
Health Board	No	No	%	No	%	No	%
Eastern HSSB	39	15	38.46	15	38.46	9	23.07
Northern HSSB	26	6	23.07	7	26.92	13	50.00
Southern HSSB	12	3	25.00	3	25.00	6	50.00
Western HSSB	13	2	15.38	8	6.53	3	23.07
Totals	90	26		33		31	

# **Other Staff**



	Total	Male	Female
Staff Grades	3	2	1
Associate Specialists	3	0	3
Trust Doctors	5	4	1
Hospital Practitioners	2	0	2

## HEALTH BOARD DISTRIBUTION OF NON CONSULTANT CAREER GRADES COMPARED TO CONSULTANTS

(excluding community gynaecologists)

Health Board	No of Consultants	No of NCCGs	No of NCCG Sessions
Eastern HSSB	35	3	26
Northern HSSB	10	1	11
Southern HSSB	10	4	47
Western HSSB	10	3	33