Overall Statistics for Scotland as at 14 May 2002

Consultants

Total number of consultant post (Number of WTEs –150.7)	S	166	(2001 – 163)
Number of consultants in post (including locums and part-time co	nsultants)	164	(2001 – 160)
`	Male	109	(2001 - 108)
	Female	55	(2001 - 52)
Number of consultant vacancies	k	2	(2001 - 3)
Number of posts filled by locum	ns	7	(2001 - 6)
Number of community gynaeco	logists	0	(2001 - 1)

PART-TIME CONSULTANTS

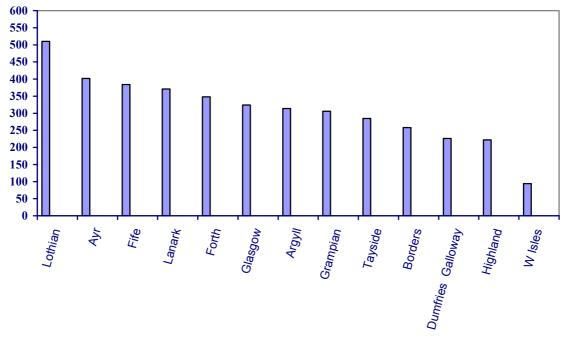
Total number		10
	Male	1
	Female	9

HEALTH BOARD DISTRIBUTION OF CONSULTANTS IN POST

(excluding community gynaecologists)

Health Board	No in Post	No of Deliveries Per Consultant	No of Deliveries Per WTE
Argyll and Clyde	12	314	314
Ayrshire and Arran	9	393	402
Borders	4	258	258
Dumfries and Galloway	5	226	226
Fife	8	384	384
Forth Valley	9	319	348
Glasgow	36	304	324
Grampian	18	250	306
Highland	10	206	222
Lanarkshire	13	371	371
Lothian	22	396	510
Tayside	16	251	285
W Isles	2	94	94

Number of Deliveries per WTE



Overall number of deliveries $50,680 \quad (2001 - 49,887)$ Average number of deliveries per consultant $309 \quad (2001 - 312)$ Average number of deliveries per WTE $336 \quad (2001 - 353)$

SIZE OF HOSPITAL (NO OF CONSULTANTS) WITH NUMBER OF DELIVERIES

Number of Deliveries	No of Units					Νι	ımber	of Co	nsulta	nts				
		2	3	4	5	6	7	8	9	10	11	12	14	16
< 500	7	1	4	1			1							
501 - 1000	0													
1001 - 1500	4			4										
1501 - 2001	3				3									
2002 - 2500	1				1									
2501 - 3000	4					1		1	1		1			
3001 - 3500	0													
3501 - 4000	3							1	1	1				
4001 - 4500	0													
4501 - 5000	2												1	1
5001 - 5500	0													
> 5500	1													1

SUBSPECIALTY/SPECIAL INTERESTS

	Fetal Medicine	Gynaecological Oncology	Reproductive Medicine	Urogynaecology
Consultants practising	24	17	18	8
Subspecialty accredited	5	4	3	0
Subspecialty (not accredited)	3	2	0	0
Special interest	16	11	15	8
Total sessions	96	68	46	16

CONSULTANT RETIREMENTS

(including deaths)

Total number 4 (2001-7)Average age of retirement 62 (2001-63)

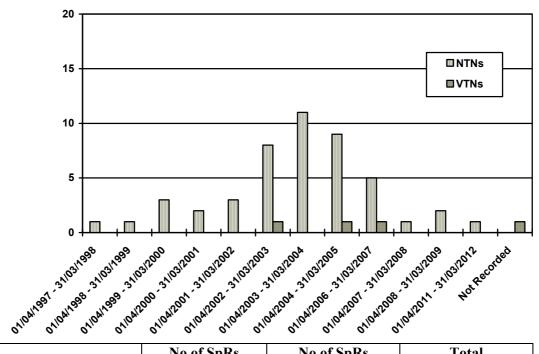
Specialist Registrars

84	(2001 - 81)
83	(2001 - 78)
1	(2001 - 3)
65	(2001 - 61)
18	(2001 - 16)
4	(2001 - 3)
14	(2001 - 14)
4	(2001 - 9)
2	(2001 - 13)
57	(2001 - 51)
21	(2001 - 19)
36	(2001 - 32)
41	(2001 - 46)
9	(2001 - 10)
5	(2001-4)
	(2001 - 6)
5	(2001 - 9)
15	(2001 17)
	(2001 - 17)
•	(2001 - 8)
	(2001 - 9)
5	(2001 - 1)
	83 1 65 18 4 14 4 2 57 21 36 41

HEALTH BOARD DISTRIBUTION OF SPECIALIST REGISTRARS IN POST

	Total			
Health Board	No	% of National	NHS	Academic/Research
Argyll and Clyde	3	3.61	3	0
Ayrshire and Arran	1	1.20	1	0
Borders	1	1.20	1	0
Dumfries and Galloway	3	3.61	3	0
Fife	3	3.61	3	0
Forth Valley	2	2.40	2	0
Glasgow	14	16.86	11	3
Grampian	14	16.86	11	3
Highland	3	3.61	3	0
Lanarkshire	4	4.81	4	0
Lothian	26	31.32	25	1
Tayside	9	10.84	9	0
W Isles	0	0.00	0	0
Totals	83		76	7

SpR CCST DATES



CCST Date	No of SpRs (NTN)	No of SpRs (VTN)	Total
01/04/1997 - 31/03/1998	1		1
01/04/1998 - 31/03/1999	1		1
01/04/1999 - 31/03/2000	3		3
01/04/2000 - 31/03/2001	2		2
01/04/2001 - 31/03/2002	3		3
01/04/2002 - 31/03/2003	8	1	9
01/04/2003 - 31/03/2004	11		11
01/04/2004 - 31/03/2005	9	1	9
01/04/2005 - 31/03/2006	10		10
01/04/2006 - 31/03/2007	5	1	6
01/04/2007 - 31/03/2008	1		1
01/04/2008 - 31/03/2009	2		2
01/04/2011 - 31/03/2012	1		1
Not Recorded	8		8

SpR Year	No of SpRs (NTN)	No of SpRs (VTN)	Total
Year 1	12	1	13
Year 2	10		10
Year 3	7		7

SpR Year	No of SpRs (NTN)	No of SpRs (VTN)	Total
Year 4	21	2	23
Year 5	14		14
Over Year 5	1		1
Not recorded	0	0	0

Trainees in LAS and LAT Posts

Total number of O&G specialty trainees in LAS posts 4

Career 1 Visiting 3

Total number of O&G specialty trainees in LAT posts 0

Career 0 Visiting 0

Senior House Officers

Total number of SHO posts (includes GPVTs)	211	(2001 - 206)
Number of SHOs in post	211	(2001 - 205)
Number of SHO vacancies	0	(2001 - 1)

SENIOR HOUSE OFFICERS TRAINING FOR A CAREER IN OBSTETRICS AND GYNAECOLOGY

Number of O&G specialty trainees in post	94	(2001 - 92)
Number of O&G specialty trainees regularly acting up	43	(2001 - 23)
Number of career O&G specialty trainees	49	(2001 - 57)
Number of visiting O&G specialty trainees	45	(2001 - 35)
<u>UK trainees</u> (23%)	47	(2001 - 49)
Male	10	(2001 - 13)
Female	37	(2001 - 36)
UK trainees intending to take up a UK consultant post	42	(2001 - 41)
EU trainees (1%)	2	(2001 - 8)
Male	2	(2001 - 3)
Female	0	(2001 - 5)
EU trainees intending to take up a UK consultant post	2	(2001 - 3)
Visiting trainees (21%)	45	(2001 - 35)
Male	20	(2001 - 14)
Female	42	(2001 - 21)
Visiting trainees intending to take up a UK consultant post	6	(2001 - 3)

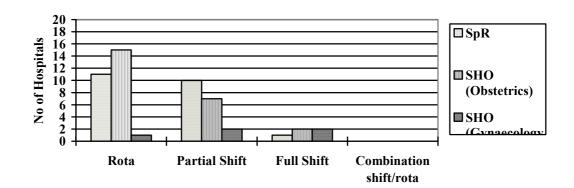
SENIOR HOUSE OFFICERS TRAINING FOR A CAREER IN GENERAL PRACTICE

Total number (55%)	117	(2001 - 113)
Structured	72	(2001 - 65)
Male	26	
Female	46	
Non-structured	45	(2001 - 48)
Male	13	
Female	32	

HEALTH BOARD DISTRIBUTION OF SHOS IN POST

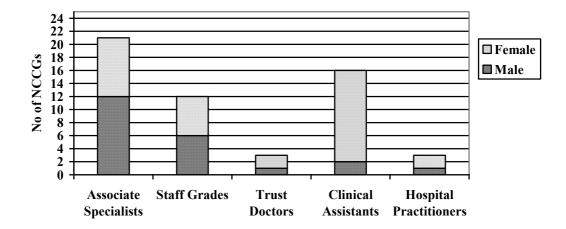
Health Board	Total	Career		Visiting		GPVTs	
	No	No	%	No	%	No	%
Argyll and Clyde	21	2	0.10	5	4.20	14	1.50
Ayrshire and Arran	15	1	0.07	5	3.00	9	1.67
Borders	5	1	0.20	1	5.00	3	1.67
Dumfries and Galloway	5	1	0.20	1	5.00	3	1.67
Fife	13	1	0.08	5	2.60	7	1.86
Forth Valley	12	1	0.08	4	3.00	7	1.71
Glasgow	61	30	0.49	8	7.63	23	2.65
Grampian	24	2	0.08	8	3.00	14	1.71
Highland	7	1	0.14	1	7.00	5	1.40
Lanarkshire	15	6	0.40	7	2.14	2	7.50
Lothian	19	0	0.00	0	0.00	19	1.00
Tayside	12	3	0.25	0	0.00	9	1.33
W Isles	2	0	0.00	0	0.00	2	1.00
Totals	211	49		45		117	

On call Rotas



	Rota	Partial Shift	Full Shift	Combination of Shift/Rota
SpR	11	10	1	0
SHO (Obstetrics)	15	7	2	0
SHO (Gynaecology	16	7	2	0

Other Staff



	Total	Male	Female
Associate Specialists	21	12	9
Staff Grades	12	6	6
Trust Doctors	3	1	2
Clinical Assistants	16	2	14
Hospital Practitioners	3	1	2

HEALTH BOARD DISTRIBUTION OF NON CONSULTANT CAREER GRADES COMPARED TO CONSULTANTS

(excluding community gynaecologists)

Health Board	No of Consultants	No of NCCGs	% NCCGs of all career grades	Ratio of NCCGs+SpRs to Consultants
Argyll and Clyde	12	8	21	1.00
Ayrshire and Arran	9	4	10	0.56
Borders	4	1	20	0.50
Dumfries and Galloway	5	2	38	1.00
Fife	8	2	27	0.63
Forth Valley	9	2	18	0.44
Glasgow	36	2	29	0.47
Grampian	18	2	44	0.89
Highland	10	1	27	0.50
Lanarkshire	13	1	7	0.15
Lothian	22	4	55	1.43
Tayside	16	7	38	1.07
W Isles	2	0	0	0.00